


Highest Performance RFI Filters for Switching Power Supply Emissions down to 10 kHz

Q Series



UL Recognized CSA Certified VDE Approved



Q Series

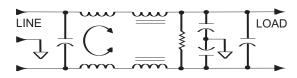
This series of RFI power line filters has been developed specifically for switching power supplies and is designed to be all the power line filtering needed to control conducted emissions all the way down to 10kHz. High attenuation is provided for both common mode and differential mode interference throughout the frequency range with no degradation of performance due to the large peak currents drawn by switching power supplies.

These filters are an ideal choice for applications that must meet emission limits below 150kHz, as well as the mandated limits above 150kHz. In most cases they will bring such equipment into compliance with the B-level limits of CISPR 22. They are also well suited for bringing ISM equipment (such as ultrasonic cleaners) into compliance with the limits of FCC Part 18, from 10kHz to 30MHz.

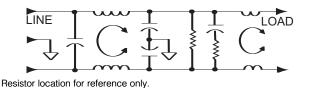
The EQ models meet the very low leakage current requirements VDE portable equipment, and (120 Volt) UL544 non-patient medical equipment. The VQ models offer higher common mode performance at the expense of higher leakage current, but still meet the leakage current limits of UL, CSA, and VDE non-portable equipment.

Electrical Schematics

3EQ & 3VQ Models



6EQ & 20EQ Models



Specifications

Maximum leakage current, each line-to-ground

	<u>VQ Models</u>	EQ Models
@ 120 VAC 60 Hz (3A, 20A):	.73 mA	.22 mA
@ 120 VAC 60 Hz (6A):	_	.29 mA
@ 250 VAC 50 Hz (3A, 20A):	1.27 mA	.38 mA
@ 250 VAC 50 Hz (6A):	_	.51 mA
Hipot rating (one minute):		
line-to-ground		2250 VDC
line-to-line		1450 VDC
Operating frequency:		50/60 Hz
Rated voltage (max.):		250 VAC
Rated current:		3A

20EQ1/20VQ1

6EQ

Minimum insertion loss in dB: Line-to-ground in 50 ohm circuit

Current			ı	requ	ency	-MHz	Z		
Rating	.01	.02	.05	.15	.5	1	5	10	30
3VQ	22	27	37	50	55	55	55	50	55
3EQ	22	27	36	47	47	43	45	45	45
6EQ	26	31	20	68	72	72	65	65	65
20EQ1	6	10	8	39	60	65	65	65	55
20VQ1	6	3	17	52	65	70	70	70	70

Line-to-line in 50 ohm circuit

Current			F	Frequ	ency	–МН	z		
Rating	.01	.02	.05	.15	.5	1	5	10	30
3VQ	1	17	42	65	75	75	60	65	65
3EQ	1	17	42	65	75	75	65	65	60
6EQ	6	10	43	70	75	75	65	55	55
20EQ1	15	20	20	46	65	70	65	60	60
20VQ1	15	20	20	46	65	70	65	60	60

Line Cord

Line Cord No. GA400: 7 1/2 foot, 3-conductor line cord to mate with Q8 models.

USA Cust. Svc.: 1-800-468-2023 CORCOM Prods: 1-847-680-7400 Germany: 49-89-6089-0 www.corcom.com www.tycoelectronics.com

6A

20A

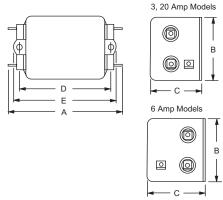


Highest Performance RFI Filters for Switching Power Supply Emissions down to 10 kHz (Continued)

Q Series

Case Styles

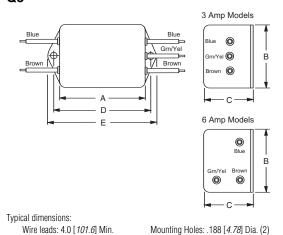
Q1



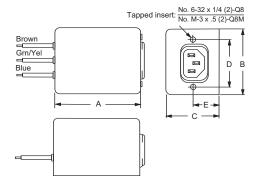
Typical dimensions:

Terminals: .250 [6.35] (5) Holes: .07 [1.8] Dia.(4) Mounting Holes: .188 [4.78] Dia. (2) Slot: .07 x .16 [1.8 x 4.1]

Q3

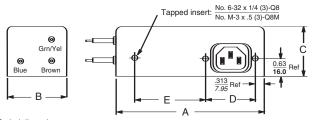


3 Amp EQ/VQ8 & EQ/VQ8M (with metric insert)



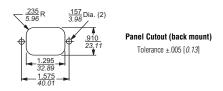
Typical dimensions: Wire leads: 6.0 [152.4] Min.

6 Amp EQ/VQ8 & EQ/VQ8M (with metric insert)



Typical dimensions: Wire leads: 6.0 [152.4] Min.

Recommended Panel Cutout



Case Dimensions

Part No.	A (max)	B (max)	C (max)	D ± .015 ± .38	E (max)
3VQ1, 3EQ1	3.85	2.07	1.78	2.938	3.34
3VQ1, 3EQ1	97.8	52.6	45.2	74.63	84.8
3VQ3, 3EQ3	2.56	2.07	1.78	2.938	3.34
0 V QO, OLQO	65.0	52.6	45.2	74.63	84.8
3VQ8, 3VQ8M	3.07	2.25	1.78	1.575	0.63
3EQ8, 3EQ8M	78.0	<i>57.2</i>	45.2	40.01	16.0 †
6EQ1	4.98	2.27	1.80	4.063	4.47
0241	126.5	<i>57.7</i>	45.7	103.2	113.5
6EQ3	3.69	2.27	1.80	4.063	4.47
0200	93.7	<i>57.7</i>	45.7	103.2	113.5
6EQ8, 6EQ8M	5.47	2.07	1.78	1.575	2.70
	138.9	52.6	45.2	40.01	68.0
20EQ1,20VQ1	6.66	2.07	2.28	5.625	6.03
	168.1	52.6	57.9	142.9	153.2 †

† ±.02 [±.5]

Part Numbers

3EQ1 3EQ3 3EQ8 3EQ8M 6EQ1 6EQ3 6EQ8 6EQ8M 20EQ1	3VQ1 3VQ3 3VQ8 3VQ8M 20VQ1
Line Cord:	GA400

USA Cust. Svc.: 1-800-468-2023 CORCOM Prods: 1-847-680-7400 Germany: 49-89-6089-0

Germany: